


#### **Posters**


The posters are colourful and informative. Using the posters in the design studio, classroom and corridors makes learning fun and interesting and teaching becomes easy and effective too.

## Reasons for using posters

- 1. About one third of students in an average classroom are visual learners.
- 2. Visual learners respond well to **COLOUT**.
- 3. Images, photographs and diagrams are helpful learning aids for visual learners.
- 4. Words linked to pictures help visual learners grasp and remember new concepts.
- 5. Posters help reinforce important concepts and can be referred to regularly.
- 6. Posters can act as reference for students instead of asking the teachers.
- 7. Posters can keep your classroom fresh and Stimulating.



Chair flair (A1 poster)
Code: P3



Memphis (A1 size) Code: P14 A striking A1 poster that celebrates the work of the Memphis design group. High-quality images of individual designs are complemented by a panoramic view of furniture and objects in a gallery setting.

#### **CMN Enterprise**

19 Soo Chow View Singapore 575411

Tel: 90600089 Fax: 65199196, Email: cmn@live.com.sg

#### **Posters – Designing**



Alessi (A1 size) Code: P11



The Design Process (A1 size) Code: DT 01

An inspirational starting point for product analysis in the classroom. Both A1 posters feature some of the most creative, innovative and humorous everyday products with an extraordinary appearance.

Suggested areas for use:

- Inspiration for ideation
- Shape borrowing
- Product analysis
- Visual resource



Mindmapping (A1 size) Code: FS06



Health & Safety (A1 size) Code: DT 28



Research (A1 size) Code: DT 02


#### Posters - Technology



Metal (A1 size) Code: DT 07




Wood (A1 size) Code: DT 08

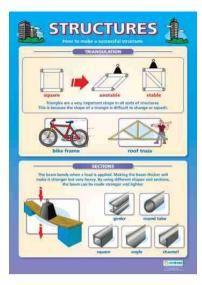


Manufactured Boards (A1 size) Code: DT 09

### Posters - Technology



Types Of StructuresI (A1 size) Code: DT 10



Structures (A1 size) Code: DT 11



Structures & Forces (A1 size) Code: DT 12



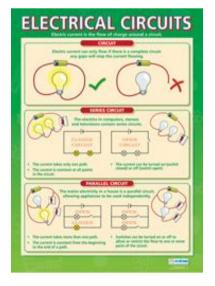
Electronics (A1 size) Code: DT 17



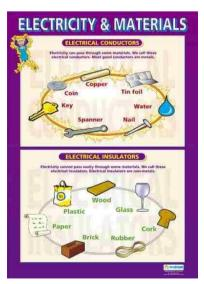
Electronic Components (A1 size) Code: DT 18



Resistors (A1 size) Code: DT 19



Electrical Circuits (A1 size) Code: SC 34



Electricity & Materials (A1 size) Code: SC 35



Circuit Symbols (A1 size) Code: SC 36

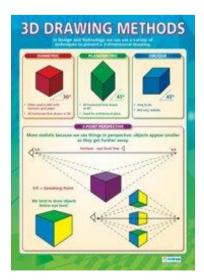
### **Posters – Materials & Drawings**



Plastics (A1 size) Code: DT 03




Manufactured Boards (A1 size) Code: DT 06



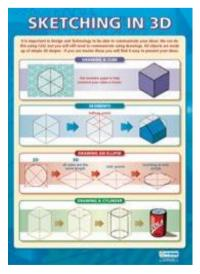
3D Drawing Methods (A1 size) Code: DT 14



Metal (A1 size) Code: DT 04




Smart Materials (A1 size) Code: DT 29



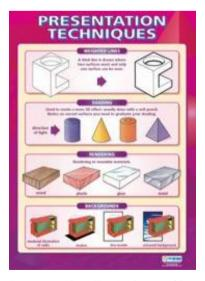
Sketching in 3D (A1 size) Code: DT 15



Wood (A1 size) Code: DT 05



Technical Drawing (A1 size) Code: DT 13




Presentation Techniques (A1 size)
Code: DT 16

### **Snap Frames for Displaying Posters**

**Snapframes** are designed for quick and hassle free changeover of posters. They are sold fully assembled and ready to use, with clear PVC cover sheet to protect your poster. The frames are light enough to wall-mount with 4 screws.







All four sides of the Snap Frames can be easily snapped open. Just lift up four sides of frame by hand, insert your poster, place protective sheet on top and then snap frames to close without tools, as easy as 1-2-3!

### Features & Benefits of Snap Frame

- Simple access on all sides of the frame, simply flip open and change posters!
- Good visibility clear and non-reflective PVC cover
- Durable made of lightweight yet strong aluminium
- Instant requires no assembly and arrives ready to use.
- Quick Change poster from the front, no tools required!
- Eye catching attracts attention of customers walking past
- Lightweight easy to move around or re-position
- Stable Easy and quick wall mount with use of screws or poster hooks



Visual learning at its best

# **CMN ENTERPRISE**

19 Soo Chow View Singapore 575411 E-mail: cmn@live.com.sg Website: http://cmnsg.weebly.com Tel: 90600089 Fax: 65199196

Free delivery for order above \$150.

Code	Description	Unit Price	Qty	Total	Code	Description	Unit Price	Qty	Total	
	Designing				SC 34	Electrical Circuits	28.00			
P3	Chair flair	40.00			SC 35	Electricity & Materials	28.00			
P11	Alessi	40.00			SC 36	Circuit Symbols	28.00			
P14	Memphis	40.00								
FS006	Mindmapping (NEW)	31.00				Materials & Drawings				
DT 01	The Design Process	28.00			DT 03	Plastics	28.00			
DT 02	Research	28.00			DT 04	Metal	28.00			
DT 28	Health & Safety	28.00			DT 05	Wood	28.00			
					DT 06	Manufactured Board	28.00			
	Technology				DT 29	Smart Materials	28.00			
DT 07	Mechanism	28.00			DT 13	Technical Drawing	28.00			
DT 08	Lever & Linkage	28.00			DT 14	3D Drawing Methods	28.00			
DT 09	Gears	28.00			DT 15	Sketching In 3D	28.00			
DT 10	Types of Structure	28.00			DT 16	Presentation Techniques	28.00			
DT 11	Structures	28.00								
DT 12	Structures & Forces	28.00			SF1	Snap Frame (A1 size, silver matt)	85.00			
DT 17	Electronics	28.00			-	Frame Mounting Service (min 5 pcs)	10.00			
DT 18	Electronics Components	28.00								
DT 19	Resistors	28.00				Lamination service (A1 size)	20.00			
						Delivery( for orders < \$150 )	15.00			
Please f	se fax form to 65199196. An e-mail will be sent to confirm stock availability. Please allow 3-8 weeks for delivery.							Grand Total		
onfirm	ed & Signed by:	Name			_		0	nat Na:		
		Name:			<b>L</b> -	mail:	Cont	act No:		
gnatu	re & Organisation Stamp	School:			Address:		Date:			